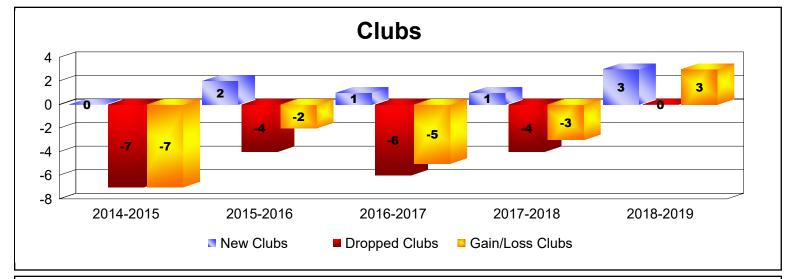
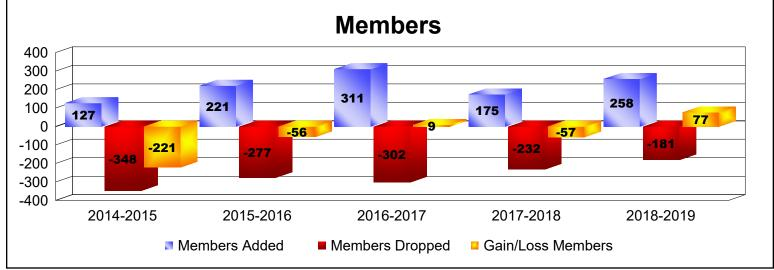
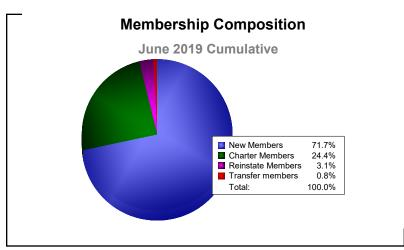
District LB 2

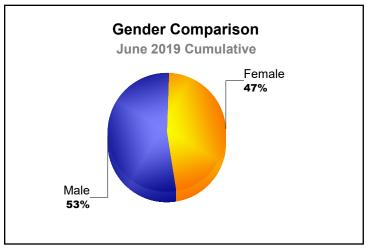
As of June 2019 Cumulative

Year	New Clubs	Dropped Clubs	Gain/ Loss Clubs	New Members	Charter Members	Reinstate Members	Transfer Members	Total Member Added	Total Members Dropped	Gain/ Loss Members
2014-2015	0	-7	-7	98	15	12	2	127	-348	-221
2015-2016	2	-4	-2	127	65	27	2	221	-277	-56
2016-2017	1	-6	-5	242	48	11	10	311	-302	9
2017-2018	1	-4	-3	147	22	6	0	175	-232	-57
2018-2019	3	0	3	185	63	8	2	258	-181	77
Average	1	-4	-3	160	43	13	3	218	-268	-50









MBR0065 Page 1 of 1 10/23/2019 1:29:17PM